HITACHI

HITACHI





HYDRAULIC EXCAVATOR

- Model Code : ZX250LC-3 / ZX250LCN-3
 Engine Rated Power : 132 kW (180 PS)
- Operating Weight : ZX250LC-3:
- 24 300 26 900 kg 24 200 – 26 800 kg ZX250LCN-3: Backhoe Bucket : SAE, PCSA Heaped: 0.76 – 1.39 m³
 - CECE Heaped: 0.70 – 1.24 m³

The Power to Perform

The ZAXIS-3 series are a new generation of excavators designed to provide more efficient power, productivity and improved operator comfort. By listening carefully to the wishes of the end-user, HITACHI not only understands your business, but also provides the reliable solutions you've been looking for.

HITACHI

HITA

NEW AND IMPROVED

- Performance:
 11% higher production
- Comfort:
 Excellent visibility
 Enhanced controllability
 Lower noise level
- New equipment: Standard rear view camera Standard theft deterrent system
- Reduced running costs:
 Lower fuel consumption per m³
 Improved durability and reliability

Productivity

New E-mode New hydraulic system HIOS III Hydraulic boosting system Enhanced boom circulation system New electronic controlled diesel engine *Page 4-5*

Operator comfort

High visibility inside cab Short stroke levers Wide foot space Comfort designed seat Improved controllability and operator comfort Page 6-7

Multi function monitor

Maintenance support Attachment support system Rear-view camera Theft deterrent system Fuel consumption monitoring Page 8-9

Durability and reliability

Strengthened X beam Strengthened undercarriage Improved idler brackets Strengthened front attachment *Page 10-11*

Maintenance

Conveniently located inspection points Parallel arrangement of the cooling pack Simplified cleaning of undercarriage Extended oil and filter change intervals **Page 12-13**

Safety measures

CRES II cab Engine shut-off switch Pilot control shut-off lever Cab right guard Page 14

Environment measures

Array of low noise mechanisms Ecological design Page 15

Parts & Service

Parts centre Service *Page 16-17*

Specifications Page 18-27

 The new engine complies with the Emission Regulations Stage III A



Boosted Productivity

New hydraulic system HIOS III and new OHC 4-valve diesel engine were developed for ZAXIS-3. These advanced technologies are at work to yield bigger output with higher fuel efficiency.

î

More production, less fuel consumption

Increased Production

A combination of the hydraulic system (HIOS* III) and new OHC** 4-valve engine allows the efficient use of hydraulic pressure to increase speeds of actuators and boost production with higher fuel efficiency. The productivity is increased with 11% in comparison to previous model ZAXIS-1. New E-mode

The new E mode, H/P mode and P mode can be selected to suit job needs. The new E mode can save fuel consumption 15% more than the previous P mode, while yielding similar production.

Increase in Swing Torque and Traction Force

Swing torque and traction force are increased significantly.

- Swing torque 10% UP
- Traction force 11% UP

Travelling High Power Mode; At climbing or steering, when the machine needs more travel speed, the engine power automatically increases which makes the machine faster.

*Human & Intelligent Operation System **OverHead Camshaft

Efficient hydraulic control - HIOS III

ZAXIS-1 adapted HIOS II hydraulic system that is suitable for fine controllability by the operators. Continuously HITACHI developed new advanced hydraulic technology HIOS III for ZAXIS-3. In addition to the fine controllability this new system increases the efficiency of hydraulic circuit and increases speed of actuators.

The Hydraulic Boosting System

In arm roll-in and boom-raise operation, excess pressure oil is delivered from boom cylinder rod side to arm cylinder bottom side to increase flow rate for higher arm roll-in speed with 20%. Excess pressure oil from boom cylinder rod side is delivered to arm cylinder bottom side through a regenerative valve to increase flow rate for productive operation.

Enhanced Boom Recirculation System

In combined operation of boom and arm, pressure oil from boom cylinder bottom side is delivered to boom cylinder rod side, assisted by boom weight, for boom lowering. At the same time, pressure oil from the pump is delivered to the arm cylinder for arm movement. This mechanism allows an increase of speed in combined operation of 15%.

Development concept of new engine

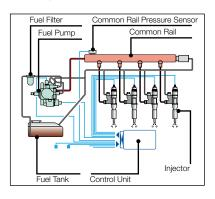
OHC 4-Valve Engine

The new OHC 4-valve diesel engine is developed and built to comply with the rigorous Emission Regulations enforced in 2006 in EU. This new engine contributes to environmental preservation. At the same time it realizes high durability and low fuel consumption by adapting the latest advanced engine technology.



Common Rail Type Fuel Injection System

Electronic control common rail type fuel injection system drives an integrated fuel pump at an ultrahigh pressure to distribute fuel to each injector per cylinder through a common rail. This enables optimum combustion to generate big horsepower, and reduce PM* (diesel plume) and fuel consumption.

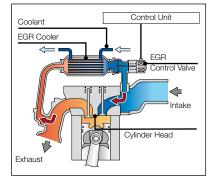


Cooled EGR** System

Exhaust gas is partially mixed with suction air to lower combustion temperature for reducing NOx. What's more, the EGR cooler cools down exhaust gas to increase air concentration for complete combustion, reducing PM* (diesel plume).


*Particulate Matter





A New Standard in Operator Comfort

The operator's seat of the ZAXIS-3 series gives the operator an excellent view of the jobsite. On the widescreen colour LCD monitor the operator can see what is behind the machine. Ample legroom, short stroke levers and a large seat ensure optimum working conditions for the operator during long hours.



The ZAXIS-3 series cab has been redesigned to meet demands of European customers. From the operator's seat the operator has an excellent view of the jobsite. On the widescreen colour LCD monitor the operator can see machine conditions and with the rear view camera, what is behind the machine. Ample legroom, short stroke levers and a suspension seat with heating ensure optimum working conditions. The seat features horizontal, vertical and weight adjustments and has a backrest contoured for comfort, with a HITACHI logo.





Wide adjustable armrests and a retractable seat belt are included. Short stroke levers mean fingertip control of hydraulics and allow for continuous operation with less fatigue. Three switches on the lever (optional) can be set to operate attachments other than buckets. The cab is pressurized to keep out dust. Noise and vibrations are kept to a minimum due to the elastic mounts, filled with silicone oil, the cab rests on.

Visibility is improved especially for the right downward view. A large overhead window allows natural light to enter the cab. Sliding windows on the front and side enable direct communication between operator and other workers. Foot space has increased and breaker pedals have been redesigned for easier operation. A flat floor allows for easy cleaning. Ergonomic controls and switches, fully automatic air conditioner and a radio complete the package.

Embedded Information Technology


The ZAXIS-3 series is equipped with a widescreen colour LCD monitor with adjustable contrast for day and night shifts. With the monitor the operator can check maintenance intervals, select work modes, monitor fuel consumption, and connect to the rear-view camera. A theft deterrent system and multilanguage selection is also available.

Multi function monitor

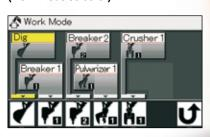


The colour LCD monitor, located in the cab, indicates coolant temperature, fuel level, and maintenance data. It also allows one-touch adjustment of the attachment. The display can also be adjusted to day or night shift.

Maintenance support



Replacement timing of hydraulic oil and fuel filters is alerted to the operator through the LCD monitor according to the schedule preset by the user each time when turning the key switch. The scheduled maintenance can prevent the failure of the machine. Attachement support system (work mode selector)



When replacing the attachment, oil flow adjustment can automatically be done by one touch on the work mode selection display on the LCD monitor. Minor adjustments of oil flow is possible if necessary.

16 0

4

9

F3

8

F2

6

00

F1

Multilanguage selection



The monitor enables you to select 12 European languages.


Rear view camera



The widescreen colour LCD can also provide a view to the rear of the machine. Enhanced safety during swinging and travelling is the key advantage.

The rear view camera, which is located on the counterweight, can be switched on manually using the selection switch on the monitor. In addition, this feature is automatically activated during machine travel.

Fuel consumption monitoring



Fuel consumption per operating hour is computed, and the result is displayed on the LCD monitor. This information suggests refuelling timing, and guides energy-saving operation and efficient job management.



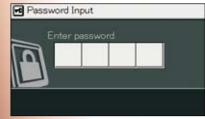
X

5

0

F4

3.9h



The electronic immobiliser requires the entry of an encryption code to the multifunctional monitor each time when starting the engine to prevent theft and vandalism.

A Solid Base for a Long Life

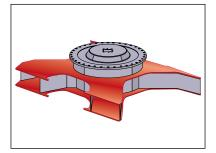
ZAXIS 12 250LC

HITACHI's technology is built on a wealth of experience and know-how from limestone sites and quarries around the world. The undercarriage of the ZAXIS 250 has become much stronger. Improved construction and enlarged box sections, a track undercover plate that protects the center joint and hydraulic hoses make this machine more durable.

101(00(00(00(00)

8

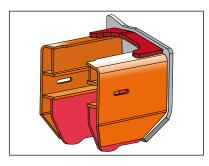
Strengthened undercarriage





The X-beam is strengthened by the improved construction and enlarged box sections. The section is increased in strength up to 45%. Top and bottom plates of the X-beam use monolithic plates, instead of conventional welded four plates. This eliminates welding to strengthen the X-beam. Upper and lower rollers and upper roller brackets are increased in size for higher durability. Track links are thickened and reshaped for higher durability and rigidity.

Improved idler brackets



The idler bracket reinforcing plate is thickened greatly for higher durability to prevent the opening of idler bracket. The track link disengagement preventive plate, located just behind the idler bracket, is thickened for higher durability, and reshaped by extending its stepped end to prevent the disengagement of track links.

Strengthened front attachment

The boom top bracket is strengthened by using high-tensile steel. At arm-bucket joint, the arm top is hardened with Tungsten-Carbide thermal spraying for greater wear resistance at its contact surface with bucket, reducing jerking. Reinforced resin thrust plates designed to reduce noise and resist wear.

The new HN bushings, containing HITASOL (solid molybdenum-based lubricant), are utilized at the boom-arm joint and arm cylinder mounting area for better lubrication and higher durability. (At other joints, conventional HN bushings are also utilized.)

The boom foot is enlarged for higher strength. This improvement increases the durability and reliability under heavy-duty operation.







Simplified Maintenance


The ZAXIS-3 series meet customer demands for simplified maintenance. Regular maintenance is the key for keeping equipment in top condition, which can help to prevent costly downtime. In addition, a regular serviced machine has higher residual value. There are many service features to be found on the ZAXIS-3 series.

4

TACH

ZAXIS 250LC

Conveniently located inspection points



Wide doors give access, from ground level, to the fuel filter, water separator and engine oil filter. A large handrail, steps and anti-skid plates lead to the engine cover. The engine oil pan is fitted with a drain coupler. When draining, an associated drain hose is connected to the drain coupler. The drain coupler is reliable, avoiding oil leakage and vandalism.



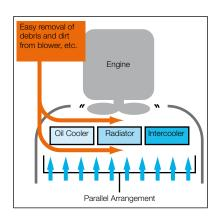
The fresh air filter for the air conditioner is relocated to cab door side from conventional location behind the operator seat. This allows easy cleaning and replacement of the fresh air filter, like the air circulation filter inside the cab.

Parallel arrangement of the cooling pack





The oil cooler, radiator and intercooler are laid out in a parallel arrangement, instead of the conventional in-line arrangement. This parallel arrangement is significantly easier to clean around the engine. The air conditioner condenser can be opened for easy cleaning of the condenser and the radiator located behind.



Extended oil and filter change intervals

Front Pin Lubricating Intervals and Consumables Replacement		
	NEW ZAXIS 250	
Lubricant Bucket	250	
Boom Foot	500	
Front	500	
Consumables Engine Oil	500	
Engine Oil Filter	500	
Hydraulic Oil	5 000	
Hydraulic Oil Filter	1 000	
Fuel Filter	500	

The oil and filter change intervals have been extended considerably, reducing maintenance time and expenses. Engine oil consumption is lower, and engine oil change is necessary every 500 hours. Hydraulic oil can be used up to 5 000 hours. The hydraulic oil filter can be used, up to 1 000 hours.

Safety Features

Ensuring the safety of the operator and other workers on the jobsite is an important concern for HITACHI. That is why the ZAXIS-3 series has a number of safety features including a new reinforced cab and shut-off mechanisms for engine and pilot controls.

CRES II cab

The CRES II cab is designed to help with "just in case" protection for the operator. Safety in case of tipping is improved. The cab top can withstand four-fold loading.



Additional features

Cab right guard



Pilot control shut-off lever



Evacuation hammer



FOPS guard



(optional)

Engine shut-off switch



Retractable seat belt



Other features include a retractable seatbelt, evacuation hammer and emergency engine shut-off switch. A shut-off lever for pilot control helps to prevent unintentional movements. In addition a Falling Object Protective Structure (FOPS) guard is optionally available. For the cab windows there is a choice of laminated or tempered glass.

Environmental Features

HITACHI takes its responsibility when it comes to the environment. Our production facilities have ISO 14001 certification. The HITACHI machine is lead free and has a low-noise design, therefore HITACHI customers get one of the most environmentally considerate hydraulic excavators available today.

A cleaner machine

The ZAXIS-3 series is equipped with a clean but powerful engine to comply with Stage III A. An engine emission regulations effective in the European Union from 2006. Exhaust gas is partly re-combusted to reduce particulate matter (PM) output and lower nitrogen oxide (NOx) levels.



A number of features make this machine quieter. First, isochronous control of the engine speed means a restriction of engine speed during no-load and light-duty operation to suppress sound. A fan with curved blades reduces air resistance and air flow noise. Third, a time-tested muffler suppresses engine noise significantly and reduces emissions. This advanced low noise design complies with the 2000 / 14 / EC, Stage II, directive effective in the European Union from 2006.



A recyclable machine

Over 97% of the ZAXIS-3 series can be recycled. All resin parts are marked to facilitate recycling. The machine is completely leadfree. The radiator and oil cooler are made from aluminium and all wires are lead-less. In addition, biodegradable hydraulic oil is available for jobsites where special environmental care is required.



Parts & Service

Over the years, we have gained experience in one of the most competitive service markets in the world - Japan. Using our know-how in dealing directly with customers, we have created a worldwide support system that is highly capable.

HITACHI

in un

Machine includes optional equipment installed by customer.

1

Parts

HITACHI only offers genuine high quality parts. We guarantee that these parts have high performance and long life. We manage around 1 000 000 types of parts all around the world. They are designed and built to be the best match for your HITACHI equipment. HITACHI has a global parts distribution network that makes sure you get what you need as quickly as possible. We have more than 150 dealers worldwide who provide the closest support for your needs. In most cases, your dealer will have the replacement part that you require. If a dealer does not have a certain part, he can order it from four fully-stocked parts depots located across the world. These distribution centres are all connected by an online system that gives them access to shared information on stocks, such as the number and type of available parts. The depots, which in turn are stocked by a parts centre in Japan, minimize delivery time and enable you to get your parts as efficiently and quickly as possible.



Service

Our goal is to "keep customer equipment at a maximum performance level". To fulfil this goal, we have set more than 150 dealers all over the world. They have highly trained technicians, and provide a number of support programs. HITACHI provides a unique extended warranty program called HITACHI Extended Life Program, or HELP. To minimize downtime during troubleshooting, we developed a PDA based diagnostic system called "Dr.ZX". To keep our customers' equipment in top running shape, good service is indispensable. We believe personnel training is the key to providing the best service. If you would like more information regarding parts and/or service, please ask your nearest HITACHI dealer. Not all programs and/or services are available in every market or region.

ENGINE

Type Aspiration	Isuzu AH-4HK1XYSA-01 4-cycle water-cooled, direct injection Turbocharged, intercooled
SAE J1349, net H/P mode : Maximum torque	132 kW (180 PS) at 2 000 min ⁻¹ (rpm) 132 kW (177 HP) at 2 000 min ⁻¹ (rpm) 3 N.m (69 kgf.m) at 1 500 min ⁻¹ (rpm)

HYDRAULIC SYSTEM

• Work mode selector

Digging mode / Attachment mode

Engine speed sensing system

Main pumps 2 variable displacement axial piston pumps	
Maximum oil flow 2 x 216 L/min	
Pilot pump 1 gear pump	
Maximum oil flow 34 L/min	

Hydraulic Motors

Travel 2 variable displacement axial piston moto	rs
Swing 1 axial piston moto	or

Relief Valve Settings

Implement circuit	34.3 MPa (350 kgf/cm ²)
Swing circuit	32.4 MPa (300 kgf/cm ²)
Travel circuit	34.3 MPa (350 kgf/cm ²)
Pilot circuit	
Power boost	36.3 MPa (370 kgf/cm ²)

Hydraulic Cylinders

High-strength piston rods and tubes. Cylinder cushion mechanisms provided in boom and arm cylinders to absorb shock at stroke ends.

Dimensions

	Quantity	Bore	Rod diameter
Boom	2	125 mm	90 mm
Arm	1	140 mm	100 mm
Bucket	1	130 mm	90 mm
Positioning	1	150 mm	100 mm

Hydraulic Filters

Hydraulic circuits use high-quality hydraulic filters. A suction filter is incorporated in the suction line, and full-flow filters in the return line and swing/travel motor drain lines.

CONTROLS

Pilot controls. HITACHI's original shockless valve.

Implement levers2 Travel levers with pedals2

UPPERSTRUCTURE

Revolving Frame

Welded sturdy box construction, using heavy-gauge steel plates for ruggedness. D-section frame for resistance to deformation.

Swing Device

Axial piston motor with planetary reduction gear is bathed in oil. Swing circle is single-row, shear-type ball bearing with induction-hardened internal gear. Internal gear and pinion gear are immersed in lubricant. Swing parking brake is spring-set/hydraulic-released disc type.

Swing speed 13.5 min⁻¹ (rpm)

Operator's Cab

Independent spacious cab, 1 005 mm wide by 1 675 mm high, conforming to ISO* Standards. Reinforced glass windows on 4 sides for visibility. Front windows (upper and lower) can be opened. Reclining seat with armrests; adjustable with or without control levers. * International Standardization Organization

UNDERCARRIAGE

Tracks

Tractor-type undercarriage. Welded track frame using selected materials. Side frame welded to track frame. Lubricated track rollers, idlers, and sprockets with floating seals.

Track shoes with triple grousers made of induction-hardened rolled alloy. Heat-treated connecting pins with dirt seals. Hydraulic (grease) track adjusters with shock-absorbing recoil springs.

Numbers of Rollers and Shoes on Each Side

Upper rollers	2
Lower rollers	9
Track shoes	51
Track guard	

Travel Device

Each track driven by 2-speed axial piston motor through planetary reduction gear for counterrotation of the tracks. Sprockets are replaceable. Parking brake is spring-set/hydraulic-released disc type. Travel shockless relief valve built in travel motor absorbs shocks when stopping travel. Automatic transmission system: High-Low. Travel speeds High : 0 to 5.5 km/h Low : 0 to 3.4 km/h

Maximum traction force	222 kN (22 650 kgf)
Gradeability	35° (70%) continuous

WEIGHTS AND GROUND PRESSURE

ZAXIS 250LC WITH MONOBLOCK BOOM:

Equipped with 6.00 m monoblock boom, 2.96 m arm and 1.00 m³ bucket (SAE,PSCA heaped), 6 100 kg counterweight.

Shoe type	Shoe width	Operating weight	Ground pressure
	600 mm	24 700 kg	49 kPa (0.50 kgf/cm ²)
Triple	700 mm	25 000 kg	42 kPa (0.43 kgf/cm ²)
grouser	800 mm	25 300 kg	37 kPa (0.38 kgf/cm ²)
	900 mm	25 800 kg	34 kPa (0.35 kgf/cm ²)

ZAXIS 250LCN WITH MONOBLOCK BOOM:

Equipped with 6.00 m monoblock boom, 2.96 m arm and 1.00 m³ bucket (SAE,PSCA heaped), 6 100 kg counterweight.

Shoe type	Shoe width	Operating weight	Ground pressure
	600 mm	24 600 kg	49 kPa (0.50 kgf/cm ²)
Triple	700 mm	24 900 kg	42 kPa (0.43 kgf/cm ²)
grouser	800 mm	25 200 kg	37 kPa (0.38 kgf/cm ²)
	900 mm	25 700 kg	34 kPa (0.35 kgf/cm ²)

ZAXIS 250LC WITH 2-PIECE BOOM:

Equipped with 2-piece boom, 2.19 m arm and 1.00 m³ bucket (SAE,PSCA heaped), 6 500 kg counterweight.

Shoe type	Shoe width	Operating weight	Ground pressure
	600 mm	25 600 kg	51 kPa (0.52 kgf/cm ²)
Triple	700 mm	25 900 kg	44 kPa (0.45 kgf/cm ²)
grouser	800 mm	26 200 kg	39 kPa (0.40 kgf/cm ²)
	900 mm	26 700 kg	35 kPa (0.36 kgf/cm ²)

ZAXIS 250LCN WITH 2-PIECE BOOM:

Equipped with 2-piece boom, 2.19 m arm and 1.00 m³ bucket (SAE,PSCA heaped), 6 500 kg counterweight.

Shoe type	Shoe width	Operating weight	Ground pressure
	600 mm	25 500 kg	51 kPa (0.52 kgf/cm ²)
Triple	700 mm	25 800 kg	44 kPa (0.45 kgf/cm ²)
grouser	800 mm	26 100 kg	39 kPa (0.40 kgf/cm ²)
	900 mm	26 600 kg	35 kPa (0.36 kgf/cm ²)

Weights of the basic machines [including 6 100 kg counterweight and triple grouser shoes, excluding front-end attachment, fuel, hydraulic oil, engine oil and coolant etc.] are:

ZAXIS 250LC19 200 kg with 600 mm shoesZAXIS 250LCN19 100 kg with 600 mm shoes

SERVICE REFILL CAPACITIES

Fuel tank Engine coolant Engine oil Swing device Travel device	
(each side) Hydraulic system Hydraulic oil tank	

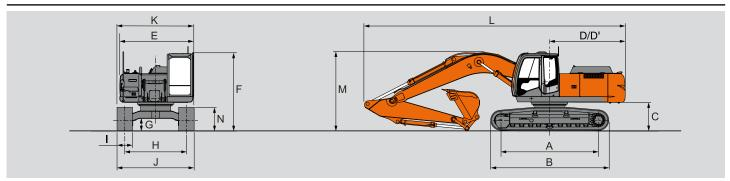
BACKHOE ATTACHMENTS

Boom and arms are of welded, box-section design. 6.00 m monoblock boom, 2-piece boom and 2.19 m, 2.50 m and 2.96 m arms are available.

BUCKETS

Capacity SAE, PCSA heaped	Capacity CECE heaped	Width without side cutters	Weight
0.76 m ³	0.70 m ³	800 mm	580 kg
0.91 m ³	1.00 m ³	1 000 mm	645 kg
1.13 m ³	1.02 m ³	1 100 mm	695 kg
1.26 m ³	1.13 m ³	1 200 mm	725 kg
1.39 m ³	1.24 m ³	1 300 mm	755 kg

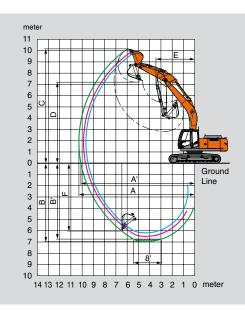
DIMENSIONS : MONOBLOCK BOOM



l	Jr	hit	n	nr	η

	ZAXIS 250LC	ZAXIS 250LCN
A Distance between tumblers	3 845	3 845
B Undercarriage length	4 640	4 640
*C Counterweight clearance	1 090	1 090
D Rear-end swing radius	2 940	2 940
D' Rear-end length	2 940	2 940
E Overall width of upperstructure	2 890	2 890
F Overall height of cab	3 010	3 010
*G Min. ground clearance	460	460
H Track gauge	2 590	2 390
I Track shoe width	G 600	G 600
J Undercarriage width	3 190	2 990
K Overall width	3 190	2 990
L Overall length		
With 2.19 m arm	10 240	10 240
With 2.50 m arm	10 270	10 270
With 2.96 m arm	10 150	10 150
M Overall height of boom		
With 2.19 m arm	3 340	3 340
With 2.50 m arm	3 370	3 370
With 2.96 m arm	3 070	3 070
N Track height with triple grouser shoes	920	920

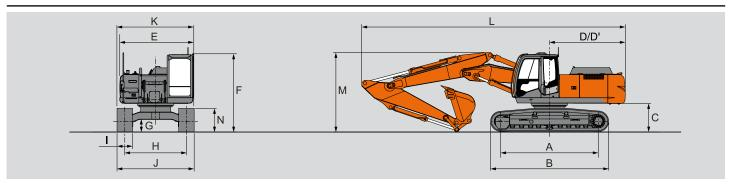
WORKING RANGES



			Unit: mn					
	ZAXIS 250LC / ZAXIS 250LCN							
	6	6.00 m Mono boo	m					
Arm length	2.19 m	2.50 m	2.96 m					
A Max. digging reach	9 660	9 880	10 290					
A' Max. digging reach (on ground)	9 470	9 690	10 110					
B Max. digging depth	6 190	6 500	6 960					
B' Max. digging depth (8' level)	5 600	5 940	6 750					
C Max. cutting height	10 000	9 950	10 160					
D Max. dumping height	6 970	6 990	7 200					
E Min. swing radius	3 580	3 480	3 440					
F Max. vertical wall	5 650	5 580	6 030					
Bucket digging force** ISO	180 kN (18 400 kgf)	180 kN (18 400 kgf)	180 kN (18 400 kgf)					
Bucket digging force** SAE : PCSA	156 kN (15 900 kgf)	156 kN (15 900 kgf)	156 kN (15 900 kgf)					
Arm crowd force** ISO	163 kN (16 600 kgf)	150 kN (15 300 kgf)	125 kN (12 800 kgf)					
Arm crowd force** SAE : PCSA	155 kN (15 800 kgf)	147 kN (15 000 kgf)	120 kN (12 200 kgf)					

Excluding track shoe lug ** At power boost

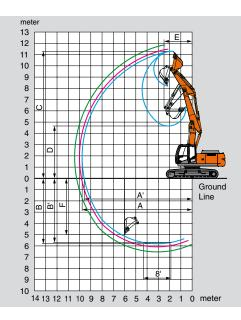
DIMENSIONS : 2-PIECE BOOM



Unit: mm

	ZAXIS 250LC	ZAXIS 250LCN
A Distance between tumblers	3 845	3 845
B Undercarriage length	4 640	4 640
*C Counterweight clearance	1 090	1 090
D Rear-end swing radius	2 940	2 940
D' Rear-end length	2 940	2 940
E Overall width of upperstructure	2 890	2 890
F Overall height of cab	3 010	3 010
*G Min. ground clearance	460	460
H Track gauge	2 590	2 390
I Track shoe width	G 600	G 600
J Undercarriage width	3 190	2 990
K Overall width	3 190	2 990
L Overall length		
With 2.19 m arm	10 230	10 230
With 2.50 m arm	10 250	10 250
With 2.96 m arm	10 220	10 220
M Overall height of boom		
With 2.19 m arm	3 150	3 150
With 2.50 m arm	3 200	3 200
With 2.96 m arm	3 090	3 090
N Track height with triple grouser shoes	920	920

WORKING RANGES



			Unit: mm					
	ZAXIS 250LC / ZAXIS 250LCN							
	2-piece boom							
Arm length	2.19 m	2.50 m	2.96 m					
A Max. digging reach	9 770	10 010	10 430					
A' Max. digging reach (on ground)	9 580	9 820	10 260					
B Max. digging depth	5 810	6 080	6 530					
B' Max. digging depth (8' level)	5 700	5 970	6 430					
C Max. cutting height	11 300	11 470	11 840					
D Max. dumping height	8 210	8 350	8 720					
E Min. swing radius	2 500	2 560	2 310					
F Max. vertical wall	5 010	5 120	5 580					
Bucket digging force** ISO	180 kN (18 400 kgf)	180 kN (18 400 kgf)	180 kN (18 400 kgf)					
Bucket digging force** SAE : PCSA	156 kN (15 900 kgf)	156 kN (15 900 kgf)	156 kN (15 900 kgf)					
Arm crowd force** ISO	163 kN (16 600 kgf)	150 kN (15 300 kgf)	125 kN (12 800 kgf)					
Arm crowd force** SAE : PCSA	155 kN (15 800 kgf)	147 kN (15 000 kgf)	120 kN (12 200 kgf)					

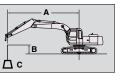
Excluding track shoe lug ** At power boost

LIFTING CAPACITIES

Metric measure

- Notes: 1. Ratings are based on ISO 10576.
 - Lifting capacity of the ZAXIS Series does not exceed 75% of tipping load with the machine on firm, level ground or 87% full hydraulic capacity.

 - 3. The load point is the center-line of the bucket pivot mounting pin on the arm.
 - 4. *Indicates load limited by hydraulic capacity.
 - 5. 0 m = Ground.



A: Load radius B: Load point height C: Lifting capacity

ZAXIS 250LC MONO BLOCK BOOM

Rating over-front

Rating over-side or 360 degrees

Unit: kg

	Load point					Load	radius					At max, reach		
Conditions		3.0) m	4.5 m		6.0) m	7.5	5 m	9.	0 m]	ALTHAX. TEAC	
	height	ů	÷	Ů	÷	Ů	٩	Ů	0	Ů	O	Ů	•	meter
Boom 6.00 m	6.0 m			*7 300	*7 300	*6 780	*6 780					*6 800	5 640	6.87
Arm 2.19 m Shoe 600 mm	4.5 m			*9 030	*9 030	*7 420	6 670	*6 840	4 730			*6 840	4 720	7.61
Counterweight	3.0 m			*11 360	9 570	*8 410	6 380	6 840	4 620			6 330	4 280	7.99
6 100 kg	1.5 m					*9 310	6 120	6 710	4 500			6 140	4 140	8.07
	0			*13 360	8 920	9 160	5 960	6 630	4 430			5 330	4 240	7.85
	-1.5 m			*12 870	8 940	9 130	5 940					7 010	4 670	7.31
	-3.0 m	*15 320	*15 320	*11 520	9 090	*8 560	6 050					*7 990	5 710	6.36
	-4.5 m			*8 260	*8 260							*7 770	*7 770	4.76
Boom 6.00 m	6.0 m					*6 410	*6 410					*6 250	5 260	7.20
Arm 2.50 m Shoe 600 mm	4.5 m			*8 650	*8 650	*7 160	6 830	*6 520	4 840			*6 270	4 460	7.88
Counterweight	3.0 m			*11 050	9 820	*8 220	6 500	*6 970	4 700			6 030	4 080	8.24
6 100 kg	1.5 m			*12 860	9 250	*9 210	6 200	6 820	4 550			5 860	3 940	8.31
	0			*13 460	9 030	9 310	6 020	6 710	4 450			6 020	4 020	8.10
	-1.5 m	*9 560	*9 560	*13 150	9 010	9 250	5 960	6 690	4 440			6 600	4 380	7.58
	-3.0 m	*16 370	*16 370	*12 030	9 140	*9 040	6 040					*7 840	5 250	6.69
	-4.5 m	*12 810	*12 810	*9 490	9 460							*7 970	7 620	5.23
Boom 6.00 m	6.0 m					*5 870	*5 870	*4 940	*4 940			*4 400	*4 400	6.76
Arm 2.96 m Shoe 600 mm	4.5 m			*7 840	*7 840	*6 670	*6 670	*6 120	4 480			*4 410	4 120	8.32
Counterweight	3.0 m			*10 260	10 020	*7 790	6 570	*6 650	4 720			*4 600	3 790	8.65
6 100 kg	1.5 m			*12 330	9 360	*8 880	6 240	6 830	4 560			*4 970	3 660	8.72
	0			*13 310	9 040	9 320	6 020	6 690	4 430			5 570	3 720	8.52
	-1.5 m	*9 380	*9 380	*13 310	8 970	9 220	5 930	6 640	4 380			6 040	4 010	8.03
	-3.0 m	*15 570	*15 570	*12 490	9 050	9 250	5 960					7 100	4 690	7.20
	-4.5 m	*14 460	*14 460	*10 490	9 290							*7 750	6 360	5.87

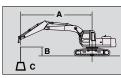
ZAXIS 250

Metric measure

- Notes: 1. Ratings are based on ISO 10576.
 - Lifting capacity of the ZAXIS Series does not exceed 75% of tipping load with the machine on firm, level ground or 87% full hydraulic capacity.

 - 3. The load point is the center-line of the bucket pivot mounting pin on the arm.
 - 4. *Indicates load limited by hydraulic capacity.
 - 5. 0 m = Ground.

ZAXIS 250LCN MONO BLOCK BOOM



A: Load radius B: Load point height C: Lifting capacity

Rating over-front

Rating over-side or 360 degrees

Unit: kg

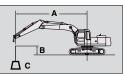
		Load radius												At max, reach		
Conditions	Load point	3.0 m		4.5 m		6.0	6.0 m		7.5 m		0 m] '	at max. reac	n		
	height	Ů	O	ů	O	Ů	O	ů	O	Ů	C.	Ů	O	meter		
Boom 6.00 m	6.0 m			*7 300	*7 300	*6 780	6 360					*6 800	5 210	6.87		
Arm 2.19 m Shoe 600 mm	4.5 m			*9 030	*9 030	*7 420	6 150	*6 840	4 360			*6 840	4 350	7.61		
Counterweight	3.0 m			*11 360	8 720	*8 410	5 860	6 820	4 260			6 310	3 950	7.99		
6 100 kg	1.5 m					9 310	5 610	6 690	4 140			6 130	3 810	8.07		
	0			*13 360	8 090	9 140	5 460	6 610	4 070			6 310	3 900	7.85		
	-1.5 m			*12 870	8 1 1 0	9 110	5 430					6 990	4 290	7.31		
	-3.0 m	*15 320	*15 320	*11 520	8 250	*8 560	5 540					*7 990	5 240	6.36		
	-4.5 m			*8 260	*8 260							*7 770	*7 770	4.76		
Boom 6.00 m	6.0 m					*6 410	*6 410					*6 250	4 860	7.20		
Arm 2.50 m Shoe 600 mm	4.5 m			*8 650	*8 650	*7 160	6 290	*6 520	4 460			*6 270	4 120	7.88		
Counterweight	3.0 m			*11 050	8 940	*8 220	5 970	6 960	4 320			6 020	3 750	8.24		
6 100 kg	1.5 m			*12 860	8 380	*9 210	5 680	6 800	4 180			5 850	3 620	8.31		
	0			*13 460	8 170	9 290	5 500	6 690	4 080			6 010	3 690	8.10		
	-1.5 m	*9 560	*9 560	*13 150	8 160	9 230	5 450	6 680	4 070			6 580	4 020	7.58		
	-3.0 m	*16 370	16 180	*12 030	8 280	*9 040	5 520					*7 840	4 810	6.69		
	-4.5 m	*12 810	*12 810	*9 490	8 590							*7 970	6 960	5.23		
Boom 6.00 m	6.0 m					*5 870	*5 870	*4 940	4 590			*4 400	*4 400	7.67		
Arm 2.96 m Shoe 600 mm	4.5 m			*7 840	*7 840	*6 670	6 370	*6 120	4 500			*4 410	3 800	8.32		
Counterweight	3.0 m			*10 260	9 130	*7 790	6 030	*6 650	4 350			*4 600	3 480	8.65		
6 100 kg	1.5 m			*12 330	8 500	*8 880	5 720	6 810	4 190			*4 970	3 360	8.72		
	0			*13 310	8 190	9 300	5 500	6 670	4 060			5 560	3 410	8.52		
	-1.5 m	*9 380	*9 380	*13 310	8 1 1 0	9 190	5 410	6 620	4 010			6 020	3 680	8.03		
	-3.0 m	*15 570	*15 570	*12 490	8 190	9 230	5 440					7 080	4 290	7.20		
	-4.5 m	*14 460	*14 460	*10 490	8 430							*7 750	5 820	5.87		

LIFTING CAPACITIES

Metric measure

- Notes: 1. Ratings are based on ISO 10576.
 - 2. Lifting capacity of the ZAXIS Series does not exceed 75% of tipping load with
 - the machine on firm, level ground or 87% full hydraulic capacity.
 - 3. The load point is the center-line of the bucket pivot mounting pin on the arm.
 - 4. *Indicates load limited by hydraulic capacity.
 - 5. 0 m = Ground.

ZAXIS 250LC 2-PIECE BOOM



A: Load radiusB: Load point heightC: Lifting capacity

Rating over-side or 360 degrees

Unit: kg

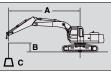
	Lood					Load	radius					- At max. reach		
Conditions	Load point	3.0) m	4.5 m		6.0) m	7.5	5 m	9.0	0 m]	AL MIAX. TEACI	1
	height	ů	O	Ů	O	Ů	O	ů	œ	Ů	O	Ů	O	meter
2-Piece Boom	9.0 m	*10 750	*10 750									*9 360	*9 360	3.89
Arm 2.19 m Shoe 600 mm	7.5 m	*8 050	*8 050	*7 980	*7 980							*6 510	*6 510	5.91
Counterweight 6 500 kg	6.0 m	*8 670	*8 670	*8 380	*8 380	*6 700	*6 700					*5 550	5 540	7.07
0 300 kg	4.5 m	*13 360	*13 360	*10 050	*10 050	*7 170	7 150	*5 860	5 030			*5 140	4 700	7.77
	3.0 m	*16 040	*16 040	*12 730	10 670	*8 120	7 050	*6 160	4 970			*5 010	4 300	8.13
	1.5 m	*18 610	*18 610	*13 460	10 720	*9 360	7 010	*6 610	4 840			*5 090	4 180	8.20
	0	*20 970	19 570	*13 520	10 180	*9 910	6 690	7 060	4 710			*5 420	4 300	7.99
	-1.5 m	*21 210	19 340	*13 740	9 930	9 900	6 450					*5 960	4 720	7.46
	-3.0 m	*19 660	19 510	*12 420	9 810	*7 440	6 420					*5 590	*5 590	6.43
2-Piece Boom	9.0 m	*8 930	*8 930									*8 030	*8 030	4.38
Arm 2.50 m Shoe 600 mm	7.5 m			*7 590	*7 590	*6 420	*6 420					*5 920	*5 920	6.24
Counterweight	6.0 m	*7 150	*7 150	*7 960	*7 960	*6 400	*6 400					*5 120	*5 120	7.35
6 500 kg	4.5 m	*13 800	*13 800	*9 400	*9 400	*6 860	*6 860	*5 610	5 070			*4 760	4 460	8.02
	3.0 m	*16 240	*16 240	*12 730	10 620	*7 760	*7 000	*5 910	4 980			*4 650	4 090	8.37
	1.5 m	*18 220	*18 220	*13 360	10 380	*8 980	*7 010	*6 370	4 830			*4 740	3 960	8.44
	0	*20 570	19 570	*13 370	10 170	*9 800	*6 680	*6 880	4 670			*5 040	4 060	8.23
	-1.5 m	*21 120	19 210	*13 560	9 860	*9 850	*6 400	*6 730	4 600			*5 650	4 420	7.72
	-3.0 m	*20 130	19 290	*12 860	9 710	*8 240	*6 300					*5 110	*5 110	6.84
	-4.5 m	*13 250	*13 250									*10 820	*10 820	3.56
2-Piece Boom	9.0 m			*6 360	*6 360							*5 430	*5 430	5.17
Arm 2.96 m Shoe 600 mm	7.5 m			*6 110	*6 110	*5 840	*5 840					*4 680	*4 680	6.81
Counterweight	6.0 m	*5 010	*5 010	*6 500	*6 500	*6 050	*6 050	*5 020	*5 020			*4 400	*4 400	7.84
6 500 kg	4.5 m	*13 800	*13 800	*8 650	*8 650	*6 500	*6 500	*5 300	5 160			*4 300	4 110	8.47
	3.0 m	*16 390	*16 390	*11 450	10 640	*7 340	*7 000	*5 630	5 080			*4 210	3 790	8.80
	1.5 m	*17 600	*17 600	*13 300	10 410	*8 530	7 100	*6 100	4 910			*4 280	3 670	8.87
	0	*19 860	*19 650	*13 310	10 290	9 740	6 760	*6 630	4 720			*4 530	3 750	8.67
	-1.5 m	*20 980	19 260	*13 420	9 890	9 780	6 450	6 930	4 580			*5 030	4 040	8.19
	-3.0 m	*20 690	19 180	*13 400	9 720	*9 170	6 280					*5 060	4 710	7.37
	-4.5 m	*16 330	*16 330	*9 730	9 700							*6 670	6 670	5.39

Rating over-front

ZAXIS 250

Metric measure

- Notes: 1. Ratings are based on ISO 10576.
 - 2. Lifting capacity of the ZAXIS Series does not exceed 75% of tipping load with
 - the machine on firm, level ground or 87% full hydraulic capacity.
 - 3. The load point is the center-line of the bucket pivot mounting pin on the arm.
 - 4. *Indicates load limited by hydraulic capacity.
 - 5. 0 m = Ground.



A: Load radiusB: Load point heightC: Lifting capacity

ZAXIS 250LCN 2-PIECE BOOM

Rating over-front

Rating over-side or 360 degrees

Unit: kg

	Land					Load	radius					At max, reach		
Conditions	Load point	3.0) m	4.5 m		6.0) m	7.5	ōm	9.0) m]	AL MIAX. TEACI	
	height	ů	O	ů	O	ů	O	ů	œ	Ů	œ	Ů	œ	meter
2-Piece Boom	9.0 m	*10 750	*10 750									*9 360	*9 360	3.89
Arm 2.19 m Shoe 600 mm	7.5 m	*8 050	*8 050	*7 980	*7 980	*6 700	*6 700					*6 510	*6 510	5.91
Counterweight 6 500 kg	6.0 m	*8 670	*8 670	*8 380	*8 380	*7 170	6 710					*5 550	5 110	7.07
0 300 kg	4.5 m	*13 350	*13 350	*10 040	*10 030	*8 120	6 560	*5 860	4 640			*5 140	4 330	7.77
	3.0 m	*16 040	*16 040	*12 730	9 860	*9 360	6 450	*6 160	4 580			*5 000	3 960	8.13
	1.5 m	*18 610	18 100	*13 460	9 790	9 880	6 130	*6 610	4 450			*5 090	3 840	8.20
	0	*20 970	17 320	*13 520	9 270	9 870	5 900	7 040	4 330			*5 420	3 940	7.99
	-1.5 m	*21 210	17 100	*13 740	9 020	*7 430	5 870					*5 950	4 330	7.46
	-3.0 m	*19 660	17 260	*12 410	8 910	*12 410	8 910					*5 590	5 370	6.43
2-Piece Boom Arm 2.50 m Shoe 600 mm Counterweight	9.0 m	*8 930	*8 930									*8 030	*8 030	4.38
	7.5 m			*7 590	*7 590	*6 420	*6 420					*5 920	*5 920	6.24
	6.0 m	*7 150	*7 150	*7 960	*7 960	*6 400	*6 400					*5 120	4 810	7.35
6 500 kg	4.5 m	*13 800	*13 800	*9 400	*9 400	*6 860	6 670	*5 610	4 680			*4 760	4 100	8.02
	3.0 m	*16 240	*16 240	12 730	9 820	*7 760	6 790	*5 910	4 590			*4 650	3 760	8.37
	1.5 m	*18 220	*17 970	13 360	9 840	*8 980	6 460	*6 370	4 440			*4 740	3 640	8.44
	0	*20 570	17 310	13 370	9 260	9 790	6 130	*6 880	4 290			*5 040	3 720	8.23
	-1.5 m	*21 120	16 970	13 560	8 950	9 820	5 850	*6 730	4 210			*5 650	4 050	7.72
	-3.0 m	*20 130	17 050	12 860	8 800	*8 240	5 760					*5 110	4 850	6.84
	-4.5 m	*13 250	*13 250									*10 820	10 820	3.56
2-Piece Boom	9.0 m			*6 360	*6 360							*5 430	*5 430	5.17
Arm 2.96 m Shoe 600 mm	7.5 m			*6 110	*6 110	*5 840	*5 840					*4 680	*4 680	6.81
Counterweight	6.0 m	*5 010	*5 010	*6 500	*6 500	*6 050	*6 050	*5 020	4 770			*4 400	4 370	7.84
6 500 kg	4.5 m	*13 800	*13 800	*8 650	*8 650	*6 500	*6 500	*5 300	4 780			*4 300	3 780	8.47
	3.0 m	*16 390	*16 390	*11 450	9 870	*7 340	6 530	*5 630	4 690			*4 210	3 480	8.80
	1.5 m	*17 600	*17 600	*13 300	9 600	*8 530	6 540	*6 100	4 520			*4 280	3 370	8.87
	0	*19 860	*17 570	*13 310	9 370	9 730	6 200	*6 630	4 330			*4 530	3 430	8.67
	-1.5 m	*20 980	*17 020	*13 420	8 980	9 760	5 900	6 910	4 200			*5 030	3 700	8.19
	-3.0 m	*20 690	*16 950	*13 400	8 820	9 170	5 730					*5 060	4 320	7.37
	-4.5 m	*16 330	*16 330	*9 730	8 800							*6 670	6 670	5.39

STANDARD EQUIPMENT

ENGINE

- H/P mode control
- E mode control
- 50 A alternator
- Dry-type air filter with evacuator valve (with air filter restriction indicator)
- Cartridge-type engine oil filter
- Cartridge-type fuel double filters
- Air cleaner double filters
- Radiator, oil cooler and intercooler with dust protective net
- Radiator reserve tank
- Fan guard
- Isolation-mounted engine
- Auto idle system
- Fuel cooler
- Electrical fuel feed pump
- Engine oil drain coupler

HYDRAULIC SYSTEM

- Work mode selector
- Power boost
- Auto power lift
- Control valve with main relief valve
- Extra port for control valve
- Suction filter
- Full-flow filter
- Pilot filter
- Swing dampener valve

- CAB • CRES II (Center pillar reinforced
- structure) cabOPG top guard fitted Level I
- OPG top guard fitted Level I (ISO10262) compliant cab
- All-weather sound suppressed steel cab
- Equipped with reinforced, tinted (green color) glass windows
- 4 fluid-filled elastic mounts
- Front windows on upper, lower and left side can be opened
- Intermittent windshield wipers
- Front window washerAdjustable reclining seat
- Adjustable recining seat with adjustable armrests
 Footrest
- Electric double horn
- AM-FM radio with digital clock
- Seat belt
- Drink holder
- Cigarette lighter
- Ashtray
- Storage box
- Glove compartmentFire extinguisher bracket
- Fire extinguisher
 Floor mat
- Short wrist control levers
- Pilot control shut-off lever
- Engine stop knob
- Auto control air conditioner
- Transparent roof with roll curtain
- Mechanical suspension seat
 with heater

- MONITOR SYSTEM
- Display of meters: water
- temperature, hour, fuel rate, clockOther displays: work mode,
- auto-idle, glow, rearview monitor, operating conditions, etc
- Alarms: overheat, engine warning, engine oil pressure, alternator, minimum fuel level, hydraulic filter restriction, air filter restriction, work mode, overload, etc
- Alarm buzzers: overheat, engine oil pressure, overload

LIGHTS • 2 working lights

UPPER STRUCTURE

- Undercover
- 6 100 kg counterweight
- Fuel level float
- Electric fuel refilling pump with auto stop
- Rearview camera
- 150 Ah batteries
- Hydraulic oil level gauge
- Tool box
- Utility space
- Rearview mirror (right & left side)
- Swing parking brake

UNDERCARRIAGE

Standard equipment may vary by country, so please consult your HITACHI dealer for details.

- Travel parking brake
- Travel motor covers
- 1 track guard (each side) and hydraulic track adjuster
- Bolt-on sprocket
- Upper and lower rollers
- Reinforced track links with pin seals
- 4 tie down hooks

FRONT ATTACHMENTS

- HN bushing
- WC (tungsten-carbide) thermal spraying
- Reinforced resin thrust plate
- Flanged pin
- Casted bucket link A
- Centralized lubrication system
- Dirt seal on all bucket pins

MISCELLANEOUS

- Standard tool kit
- Lockable machine covers
- Lockable fuel refilling cap
- Skid-resistant tapes, plates and handrails
- Travel direction mark on track frame
- Onboard information controller

OPTIONAL EQUIPMENT

CAB

- Laminated round glass window
- FOPS guard
- Air suspension seat with heater
- Rain guard
- Sun visor
- 12 V power source

LIGHTS

- Additional cab roof front lights
- Additional cab roof rear lights
- Rotating lamp
- Additional boom light with cover

UNDERCARRIAGE

- 2 track guards
- Track undercover
- ATTACHMENTS
- Hammer and crusher piping
 - Parts for hammer and crusher
 - 2 pump combined flow assist piping
 - Additional pump (30 L/min)
 - Pilot accumulator
- High mesh full flow filter
 - with restriction indicator
 - Welded bucket link A with welded hook

OTHERS

- Hose rupture valve
- Overload warning device
- Pre-cleaner
- 6 500 kg heavy counterweight

Optional equipment may vary by country, so please consult your HITACHI dealer for details.

Biodegradable oil



These specifications are subject to change without notice.

Illustrations and photos show the standard models, and may or may not include optional equipment, accessories, and all standard equipment with some differences in colour and features. Before use, read and understand the Operator's Manual for proper operation.

KS-EN001EUP